

# Online International Student Application Information for Agents and Students

#### Introduction

Our school uses eSchool's online web enrolment application form for our school's international student applications. This will enhance the enrolment experience for education agents and streamline the processing time for your application at our school. We encourage you to use our online application and have documented guidelines below to help you through the process.

Either an agent or a student can start the application. Each application has a system generated *unique ID link* and this will be emailed to the student, agent and school (Note: email addresses need to be entered)

An application can be saved as a draft and returned to at any stage by clicking on the *unique ID link* in the email. Once an application is fully completed click the *Submit Application* button in Section 14.

#### **Start Here**

#### 1. Documents Required for Uploading

To make the process easier, please make sure you have scanned copies of the following documents ready to upload before you begin:

- the Students current passport (if available)
- student photo
- last school report (translated into English)
- insurance certificate (if available and must be in English)
- vaccination certificates (if available)

#### 2. Open the Online International Student Application Form

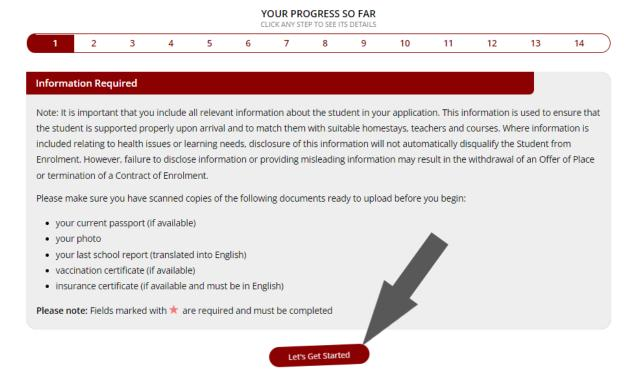
There are several ways to access our school's online application form:

- Click on the link we send you
- Go to the international page on our school's website and click the Apply Now button
- Visit our school on <u>www.schoolsnz.com</u> and click the **Apply Now** button



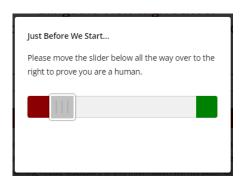
#### Click the Let's Get Started button

#### **International Student Application Form**



#### 3. Human Check

Move the slider to the right to confirm you are human and stop spam applications.



#### 4. Complete the Application Form – Sections 1 through to 11

Complete each section of the application. Fields marked with a red asterisk are required and must be completed.

See Appendix attached for all information required in each section.

#### 5. Draft Application Saved

An automatic email will be sent after details have been entered in section 3 – this will confirm the application is in draft and provide a *unique id link* to re-access the application.



The application can also be saved as a draft at any stage during the process and confirmation emails will be sent to the agent, student and education provider with a *unique id link*. To re-access the application, click on the unique id link in the email sent.

Previous Section Save Draft Next Section

#### Sample Draft Email Message

### **Draft Application Saved**

Hello.

Your international student application has been saved as a draft.

You may return to your application at any stage to add more information and to finalise your application. To do this, please click on the link below.

https://langdalehigh.enrol.school.nz/?id=K7Nmmz1K01E9yabRw8T7c2J9548AyaomT1b83ex6rL8SSO6PIBajaCRP0u2jHtDN0

Kind Regards

#### 6. Section 12 - Declarations

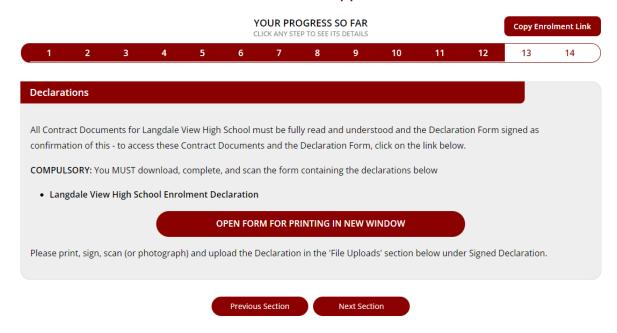
The one-page Declaration must be signed to confirm our school's Contract Documents have been fully read and understood.

To open the Declaration form, click the **Open Form for Printing in New Window** button.

Print the Declaration form and sign the Declaration. Either take a photograph on your phone or scan the form ready to upload in section 13 - File Uploads.

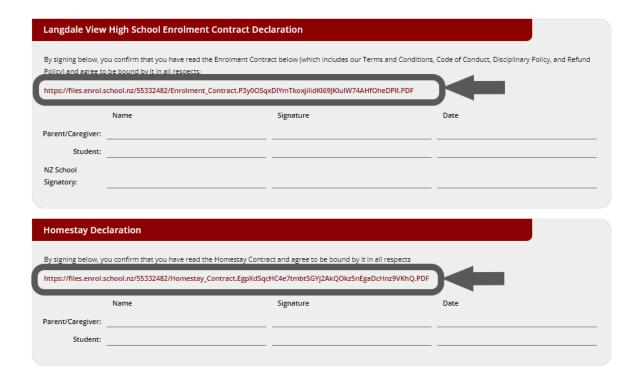


#### **International Student Application Form**



#### 7. Read the Contract Documents

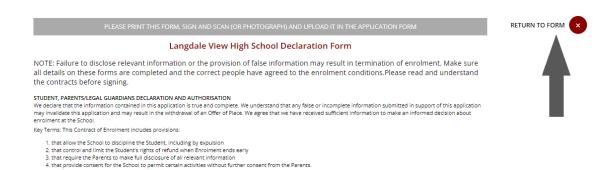
Click on the highlighted links to open the Contract Documents and read all documents prior to signing the Declaration Form.





#### 8. Return to the Application Form

Click on the **RETURN TO FORM X** to return to the application form and continue to the File Uploads section.



#### 9. Confirmation of Contracts

Confirm the documents have been read by clicking "I have read these documents and agree to be bound by them"

#### Please open and read these documents before proceeding

 $https://files.enrol.school.nz/55332482/Enrolment\_Contract.P3y0OSqxDIYmTkoxjilidKl69JKlulW74AHfOheDPII.PDF$ 

 $https://files.enrol.school.nz/55332482/Homestay\_Contract. EgpXdSqcHC4e7tmbtSGYj2AkQOkz5nEgaDcHnz9VKhQ.PDFactors and the properties of th$ 

I have read these documents and agree to be bound by them

#### 10. Section 13 - File Uploads

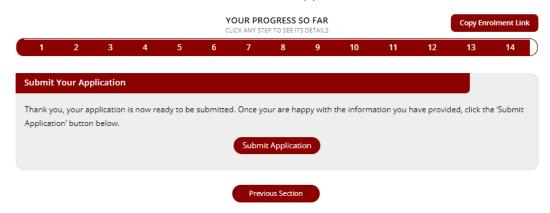
Choose a File to upload required documents, select the Upload button.

File Uploads	
Passport Choose File No file chosen Upload	
Your Photo Choose File No file chosen Upload	
Last School Report (translated into English) Choose File No file chosen  Upload	
Other file Choose File No file chosen Upload	
Vaccination Certificate Choose Fie No file chosen Uplead	
Signed Declaration (see above)  Choose File No file chosen  Upload	
Copy of COVID-19 Vaccine Certificate  Otoosa File No file dosen  Upload	
Previous Section Next Section	



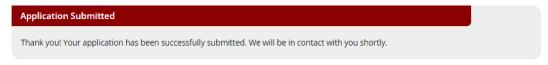
# 11. Section 14 - Submit Application Click Submit Application button

#### **International Student Application Form**



#### 12. Confirmation Notification

#### **International Student Application Form**



#### **Confirmation Email**

# Application Submitted to Langdale View High School

Hello,

Thank you for your international student application for d d to Langdale View High School. We will review this application and be in contact with you very soon.

For your reference, the application link is:

https://langdalehigh.enrol.school.nz/?id=K7Nmmz1K01E9yabRw8T7c2J9548AyaomT1b83ex6rL8SSO6PlBajaCRP0u2jHtDN0

Kind Regards

An email with a full summary of the application will be emailed to the agent and the school.



## **Appendix – Summary of Online Application by Section**

Section 1: Information Required	Introduction and outlines information required Human check slider
Section 2: Student Details	First name (must be as it appears on passport) Middle names Last name Preferred first name Date of birth Country of citizenship Gender Ethnicity First language Address (in home country) Phone number (in home country) New Zealand mobile (if you have one) Email address Social media address Social media type How long have you studied English? (years / months) Level of English Sporting interests Cultural interests
Section 3: Agency Information	Agency name Agent name Agent email
Section 4: Previous Applications	What is the name of the school you currently attend? Have you applied before (to this school)? Have you studied in New Zealand before? Has a family member or relative ever enrolled (at this school)?
Section 5: Travel Details	Arrival date (if available) Passport number (if available) Passport expiry National ID Number (Chinese students only) Student Visa number (if available) Student Visa issued date Student Visa expiry date
Section 6: Parents or Legal Guardian Details	Parent details required: First name Middle names Last name Relationship (eg monther, father, aunt, guardian)



	Occupation Current address Work number Mobile number Email address Passport number
Section 7: Accommodation Details	<ul> <li>Where will you be staying? (select accommodation option)</li> <li>Homestay organised by school - Write a letter to your homestay family to introduce yourself and provide Important homestay requirements eg allergies, dietary requirements</li> <li>Parents</li> <li>Designated caregiver (DCG) - if you are staying with a relative or close family friend – all details of the DCG are required</li> <li>Hostel</li> </ul>
Section 8: Medical & Insurance Information	Do you wish to purchase insurance through the school? (yes/no)  Please add your COVID-19 vaccination information  - Covid-19 Vaccine Manufacturer  - Date of First Vaccine  - Date of Second Vaccine  Has the student been vaccinated for any disease? (yes/no)  Permission is given for the school to administer Paracetamol (yes/no)  Permission is given for the school to administer Ibuprofen (yes/no)  Medical Conditions (select yes/no to a list of medical conditions)  Additional medical information (ie pre-existing medical conditions or an illness than may affect the enrolment  Current Medications (list any medications being taken)  Allergies (list)  Doctor name (in home country)  Doctor phone
Section 9: Emergency Contact	If your home country, other than your parents First name Last name Relationship to the student Phone number Address Email address
Section 10: Course Details	Study Programme (select from list) When will you start? (enter dates, terms, year) Select year level and subjects Learning and/or behavioural difficulties – provide details of these
Section 11: Comments	Add anything further that the school needs to be aware of in enrolling the student as an international student



Section 12: Declarations	Print the one-page Declaration Read all Contract Documents Sign the Declaration Form and scan/photograph for file upload
Section 13: File Uploads	Upload Files as required  Passport  Your photo Last school report (translated in English)  Other file Vaccination Certificate Signed Declaration  Copy of COVID-19 Vaccine Certificate
Section 14: Submit Your Application	Submit Application An email confirmation will be sent

